
Unveiling the Secrets of Wine Cellar Construction: A Comprehensive Guide to Creating Your Own Wine Wonderland

: A Journey into the Heart of Wine Culture

For wine enthusiasts and collectors, a well-crafted wine cellar is more than just a storage space – it's a sanctuary where cherished vintages age gracefully, their flavors maturing over time. Whether you're a seasoned oenophile or just starting to explore the world of wine, building your own wine cellar can be an incredibly rewarding experience.



How To Build A Wine Cellar: Easy Tips For Building A

Wine Cellar by William Sullivan

★★★★ ★ 4.2 0	out of 5
Language	: English
File size	: 1062 KB
Text-to-Speech	: Enabled
Screen Reader	: Supported
Enhanced typesetting	: Enabled
Print length	: 172 pages
Lending	: Enabled



This comprehensive guide will take you on a journey into the intricate art of wine cellar construction. From the initial planning and design stages to the meticulous details of temperature control and storage techniques, we'll explore every aspect of creating a subterranean wine haven that meets your unique needs and aspirations.

Chapter 1: Planning and Design: Laying the Foundation for Your Wine Cellar

The planning and design phase is the cornerstone of a successful wine cellar construction project. Here we'll cover:

- Choosing the Right Location: Selecting the optimal location for your wine cellar, considering factors such as temperature stability, vibration, and accessibility.
- Determining the Ideal Size: Estimating the capacity of your wine cellar based on your current collection and projected future acquisitions.
- Creating a Floor Plan: Designing a functional floor plan that maximizes space utilization and facilitates efficient wine storage and retrieval.
- Designing the Architectural Features: Incorporating aesthetic elements such as arched ceilings, stone walls, and custom lighting to create a visually appealing and inviting space.

Chapter 2: Environmental Control: Ensuring the Optimal Conditions for Wine Aging

Maintaining a stable and controlled environment is crucial for preserving the integrity of your wine collection. In this chapter we'll delve into:

 Temperature Control: Understanding the importance of temperature stability and exploring various cooling systems, including refrigeration units and geothermal cooling.

- Humidity Control: Managing humidity levels to prevent wine labels from drying out and corks from shrinking, ensuring the optimal aging conditions.
- Ventilation and Air Circulation: Designing a ventilation system to prevent mold and mildew growth and maintain fresh air circulation.
- Lighting: Selecting the right lighting fixtures that minimize UV exposure and protect your wines from damage.

Chapter 3: Storage Solutions: A Symphony of Organization and Accessibility

Proper storage techniques are essential to protect your wine investment and ensure optimal aging. In this chapter we'll explore:

- Types of Wine Racks: From traditional wooden racks to modern metal systems, we'll discuss the various options available to accommodate different bottle sizes and storage preferences.
- Rack Configuration: Designing a rack layout that maximizes space utilization and allows for easy access to your wines.
- Label Visibility: Ensuring that wine labels are clearly visible for quick identification and selection.
- Wine Management Software: Utilizing technology to track your wine inventory, monitor aging conditions, and manage your collection.

Chapter 4: Finishing Touches: Enhancing the Beauty and Functionality of Your Wine Cellar


The finishing touches add character and functionality to your wine cellar, transforming it into a truly special space. In this chapter we'll cover:

- Artwork and Decor: Selecting artwork and decorative elements that complement the design of your wine cellar and create a personal touch.
- Seating and Entertainment: Incorporating a seating area or entertainment system for relaxation and enjoyment.
- Security and Insurance: implementing security measures and acquiring insurance to protect your valuable wine collection.
- Wine Tasting and Entertaining: Creating a designated area for wine tastings, entertaining guests, and sharing your passion for wine with others.

: Embracing the Art of Wine Cellar Construction

Building a wine cellar is an endeavor that combines passion, knowledge, and meticulous attention to detail. By following the principles outlined in this comprehensive guide, you can create a subterranean sanctuary that will safeguard your precious wine collection and provide you with endless hours of enjoyment. Remember, the journey of wine cellar construction is as rewarding as the destination.

As you embark on this exciting project, let this guide be your trusted companion, empowering you to make informed decisions and create a wine cellar that truly reflects your passion and appreciation for the art of wine.



Additional Resources

- Wine Enthusiast: How to Build a Wine Cellar
- Decanter: How to Build a Wine Cellar
- Wine-Searcher: How to Build a Wine Cellar


DESIGN AND BUILD A Wine Cellar Dine Cellar Dine Cellar

How To Build A Wine Cellar: Easy Tips For Building A

Wine Cellar by William Sullivan


🚖 🚖 🚖 🌟 4.2 out of 5	
: English	
: 1062 KB	
: Enabled	
: Supported	
ting : Enabled	
: 172 pages	
: Enabled	

DOWNLOAD E-BOOK 📆



16 Serial Killer Teams and Couples: A Spine-Chilling Journey into Murderous Duo

From the annals of true crime, the stories of serial killer teams and couples stand out as particularly disturbing and captivating. These...



12 Horrific American Serial Killers: A Spine-Chilling Journey into the Depths of Evil

Immerse yourself in the darkest recesses of humanity with 12 Horrific American Serial Killers. This gripping book takes you on a chilling journey into the twisted minds of some...